TEEN LOCKER ASSEMBLY INSTRUCTIONS

General Instructions

- 1. Check material received against the packing list. Check the number of packages received and then check the contents of each package.
- 2. Check the material received for damage. If damage has occurred, secure a "damage notation" from the carrier
- 3. Identify each part as it is unpacked and put like parts together as close as possible to the working area where they are to be assembled.
- 4. Be careful to use the correct hardware as specified in the assembly instructions.

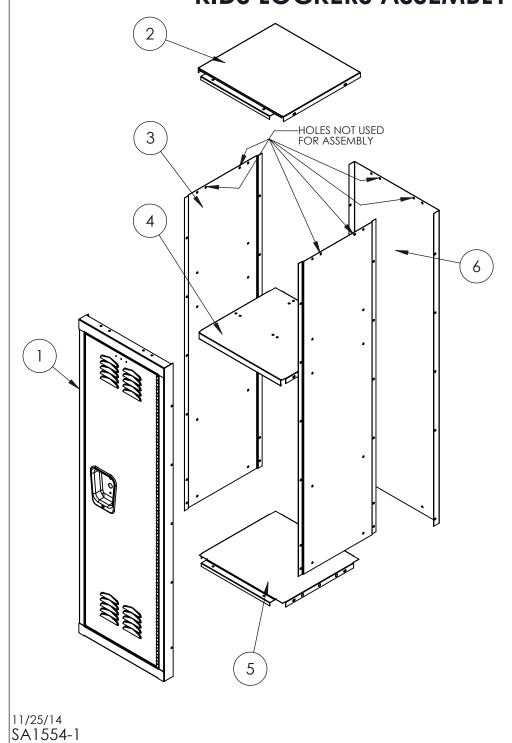
CAUTION

In the interest of safety, all lockers must be securely anchored to the floor and/or wall. For safety, handle all components carefully and wear work gloves when assembling lockers. Install all units plumb and tighten all hardware securely. Retain instructions for future reference.



800-776-1342 info@ListIndustries.com www.ListIndustries.com

KIDS LOCKERS ASSEMBLY INSTRUCTIONS - HKL151548-1

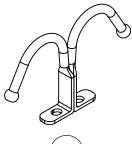


PACKAGE CONTENTS			
ITEM NO.	PART #	DESCRIPTION	QTY.
1	KDHF1548-1LV	FRAME/DOOR ASSY.	1
2	HTLC1515	TOP	1
3	KP1548-HKL	SIDE	2
4	KH1515	HAT SHELF	1
5	KS1515-HKL	BOTTOM	1
6	KR1548-HKL	REAR	1
7	MBT200	3/8" SLOTLESS BOLTS	46
8	N201	HEX NUTS	44
9	N110	DOME HEX NUT	2
10	RPE100	ESCUTCHEON PLATE	1
11	H5K	SINGLE HOOK	2
12	H7K	DOUBLE HOOK	1





















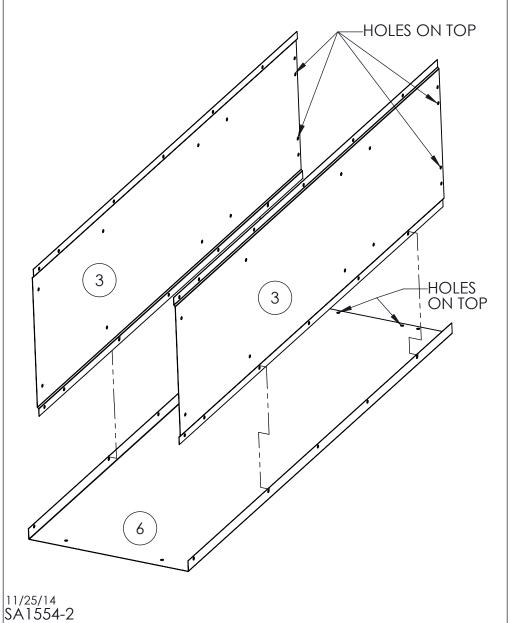




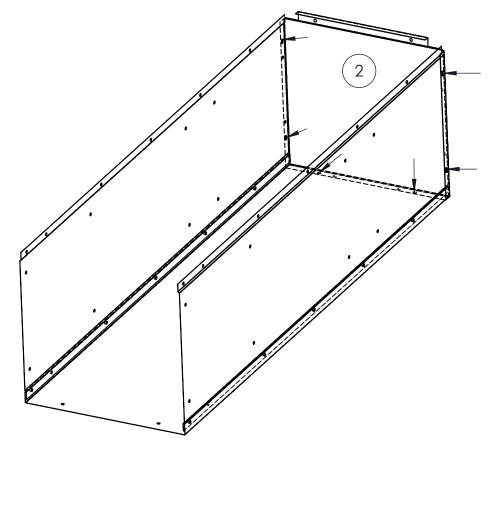


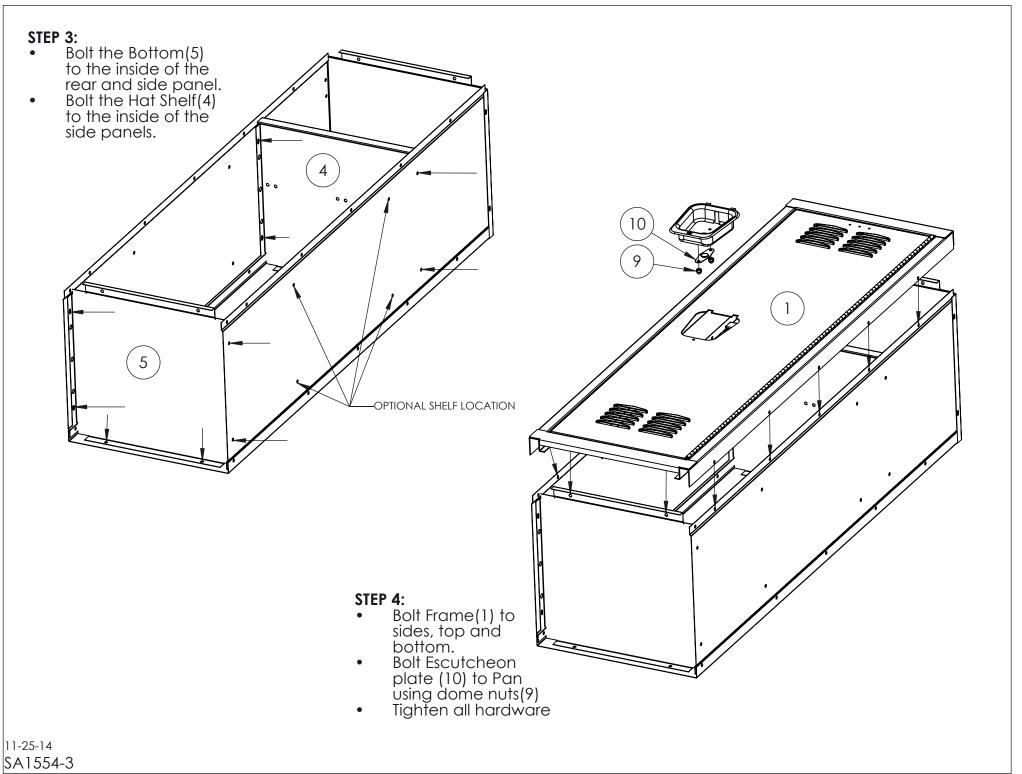
STEP 1:

- Lay the rear panel on the floor. Bolt side panels(3) to the inside of the rear panel(6).



STEP 2:
Bolt top(2) to the outside of the rear and side panels,





PERSONALIZE Your New Locker



For just \$10, recieve an authentic engraved locker name plate!

HOW TO ORDER

- Fill out all information below
- E-mail completed form to Sales@Hallowell-List.com or fax to 407-464-3610

Name to be engraved:	(max. 10 letters)
Shipping information:	Billing information:
Name:	☐ MASTERCARD ☐ VISA
Address:	Card Number:
	Exp. Date: Security Code:
,	Cardholder Name:
Phone:	Signature:
	Authorized Amount: \$10.00 (includes shipping and handling)



Toll Free: 866-566-0500 www.Hallowell-List.com